Impact of the equation of state on *f* - and *p* - mode oscillations of neutron stars

Athul Kunjipurayil[®],^{1,*} Tianqi Zhao[®],^{2,†} Bharat Kumar[®],^{1,‡} Bijay K. Agrawal,^{3,4,§} and Madappa Prakash[®].

¹Department of Physics and Astronomy, National Institute of Technology, Rourkela 769008, India

²Department of Physics and Astronomy, Ohio University, Athens, Ohio 45701, USA

³Saha Institute of Nuclear Physics, 1/AF Bidhannagar, Kolkata 700064, India

⁴Homi Bhabha National Institute, Anushakti Nagar, Mumbai 400094, India

(Received 7 May 2022; accepted 22 August 2022; published 12 September 2022)

We investigate the impact of the neutron-star matter equation of state on the f- and p_1 -mode oscillations of neutron stars obtained within the Cowling approximation and linearized general relativity. The f- and p_1 -mode oscillation frequencies, and their damping times are calculated using representative sets of Skyrme Hartree-Fock and relativistic mean-field models, all of which reproduce nuclear systematics and support 2 M_{\odot} neutron stars. Our study shows strong correlations between the frequencies of f- and p_1 -modes and their damping times with the pressure of β -equilibrated matter at densities equal to or slightly higher than the nuclear saturation density ρ_0 . Such correlations are found to be almost independent of the composition of the stars. The frequency of the p_1 -mode of 1.4 M_{\odot} star is strongly correlated with the slope of the symmetry energy L_0 and β -equilibrated pressure at density ρ_0 . Compared to GR calculations, the error in the Cowling approximation for the f-mode is about 30% for neutron stars of low mass, whereas it decreases with increasing mass. The accuracy of the p_1 -mode is better than 15% for neutron stars of maximum mass, and improves for lower masses and higher number of radial nodes.

DOI: 10.1103/PhysRevD.106.063005

I. INTRODUCTION

Oscillation modes are generated when a neutron star (NS) is perturbed by an external or an internal disturbance. An oscillating NS can have different quasinormal modes (QNMs), categorized according to the restoring force that brings them back to equilibrium. QNMs can be fundamental mode (f-mode), pressure mode (p-mode), gravity mode (g-mode), rotational mode (r-mode), space-time mode (w-mode), etc [1]. The frequency of these oscillations depends upon the interior structure, and in some cases, the composition of the stars [2]. Moreover, these modes mainly contribute to a NS's gravitational wave emission. In order to study these oscillation frequencies, we need to solve the fluid perturbation equations along with the Tolman-Oppenheimer-Volkoff (TOV) equations in general relativity (GR) [2,3].

Among the various QNMs studied theoretically, the *f*-mode is the most promising one to be observed first. The proto-neutron star (PNS) formed in a core-collapse supernova has long been considered as a potential gravitational-wave source for LIGO and Virgo detectors [4].

Numerical simulation shows that about 10% of the gravitational radiation is associated with the $\ell = 2, m = 1, 2$ f-mode oscillation [5]. The total gravitational radiation energy could reach 10^{44} – 10^{47} ergs depending on the mass and rotation rate of the progenitor [6]. Only galactic sources with distance D < 20 kpc are likely to be observed in advanced LIGO observations, at a rate of a few per century [7]. The *f*-mode frequency of a proto-neutron star with high temperature and high lepton fraction is lower than that for the NS which are considered here. More likely to be observed are signals from the remnants of NS mergers, but they will likely be complicated. Numerical simulation of an equal-mass NS merger shows that the dominant fluid oscillation of a supermassive NS remnant coincides with the m = 2 f-mode [8], and has a strong correlation with the (zero temperature) isolated NS f-mode frequency [9]. The peak frequency in supermassive NSs is almost equal to that of the nonrotating f-mode frequency of isolated NSs with the same mass as each of the merging components [10]. With third generation gravitational wave telescopes such as the Cosmic Explorer [11] and Einstein telescope [12], the predicted event rate improves further to 0.06 yr^{-1} to 4 yr^{-1} . which is promising [3,13].

Besides directly observing gravitational radiation from the fluid oscillations in a proto-neutron star and supramassive NS remnant, there is another direct method to measure QNMs of NSs by analysing NS merger waveform through dynamical tidal coupling [14–16]. During the

mywhatsappkp@gmail.com

[†]zhaot@ohio.edu

[‡]Corresponding author.

kumarbh@nitrkl.ac.in

[§]bijay.agrawal@saha.ac.in prakash@ohio.edu

inspiral of binary NSs, QNM oscillation can be excited by the dynamical tide when the orbital frequency approaches QNM frequency, which leads to loss of orbital angular momentum. The significance of the signal is determined by the QNM frequency as well as its coupling to dynamical tidal field. Because the g-mode has a low frequency, tidal interactions could excite *q*-mode oscillations well before resonances with the *f*-mode is reached during the last part of the inspiral. However, the fluid perturbation of the g-mode peaks at the stellar center and thus has a weaker coupling to the tidal field. In contrast, the fluid perturbation of the f- and p-modes peak at the stellar surface with a stronger coupling to the tidal field. Indeed, the f- and *p*-mode frequencies of nonrotating NSs are too high to be excited in NS mergers. QNMs of rotating NS can be promoted by the NS spin ω_s , because the resonant frequency could be reduced to $\omega_f - 2\omega_s$, where ω_s is the spin frequency of the NS. For a millisecond pulsar, f-mode resonances could cause phase advances up to hundreds of cycles [17,18]. A lower bound to the *f*-mode frequency has been estimated from the nondetection of a significant phase shift due to f-mode tidal resonance in GW170817, while an upper bound can be estimated from the $\Omega_f - \Lambda$ universal relation. The resulting 90% credible interval of *f*-mode frequency for GW170817 is 1.43 kHz $< \nu_f < 2.90$ kHz (1.48 kHz $< \nu_f < 3.18$ kHz) for the more (less) massive NS in the binary.

The *f*-mode of neutron stars correlates with many NS properties including compactness [19], moment of inertia [20] and static tidal polarizability [21,22]. Such universal relations hold even for bare quark stars without crust or hybrid NSs with first order transitions [3]. However, *p*-modes have very weak correlation with other NS properties [19]. Because *p*-mode oscillation dominates in the stellar surface, it is sensitive to the equation of state (EOS) at much lower densities.

One of the objectives in this work is calculate f-mode and lowest order *p*-mode frequencies and damping times by solving general relativistic nonradial oscillation equations [23,24] in the form an ordinary differential equation (ODE) eigenvalue problem. These equations are for even-parity modes that include f-, g-, p-, and w-modes. We ignore the rotation of NSs which could slightly increase the f- and p-mode frequencies [25,26]. The results so obtained will then be compared with those obtained using the Cowling approximation to assess its accuracy. Many previous studies have used the Cowling approximation [27–30], which lacks dissipation due to gravitational waves. The Cowling approximation introduces about a 20%-30% error in the f-mode frequency [3,31–33], which is significantly less accurate than that of the $\Omega_f - \overline{I} - \Lambda$ universal relations. A 10% error in the compositional *g*-mode frequency [2] and 19% error in the discontinuity q-mode frequency [3,32] from the Cowling approximation has also been found. However, the accuracy of the Cowling approximation for the and *p*-mode is not well quantified. In addition such comparisons have only been made for schematic EOSs such as piece-wise polytropes. Hence, another of our objective is to use physics-based EOSs that reproduce laboratory as well as observational data.

Two classes of EOSs are chosen for our study. The first one is based on nonrelativistic zero-range Skyrme interactions using which calculations of the EOSs are performed in the Hartree-Fock approach; these models are labeled SHF. Care is taken to render these EOSs causal, at least for densities within the cores of the NSs. The second class of EOSs are relativistic mean-field models (RMF) that are naturally causal. A total of 35 EOSs are employed all of which reproduce nuclear systematics at near saturation density of $\rho_0 \simeq 0.16 \pm 0.01$ fm⁻³ and are able to support a NS of $\geq 2 M_{\odot}$. We also compare these EOSs with recent chiral effective field theoretical (EFT) calculations [34] for densities up to $2\rho_0$, the limiting density up to which such calculations are valid. Many of the SHF and RMF EOSs fall within the $\pm 2\sigma$ region of the chiral EFT results.

An important further objective of our work is to explore possible universal relations connecting the f- and p-mode frequencies with both nuclear and observational properties, such as the NSs mass, tidal deformability, etc., as well as EOS characteristics such as the slope of symmetry energy at ρ_0 and pressure at ρ_0 and $2\rho_0$. In all of these cases, we find interesting correlations and proffer the underlying cause for such behaviors.

This paper is organized as follows. Section II contains a description of nonradial oscillations in GR and the Cowling approximation to full GR. The EOSs used in this work are described in Sec. III. Our results and discussion are contained in Sec. IV. A critical analysis of correlations including the dependence on the sample sizes of EOSs and findings in earlier works is provided in Sec. V. Finally, Sec. VI presents a summary along with our conclusions.

II. NONRADIAL OSCILLATIONS IN GENERAL RELATIVITY

NS oscillations that couple to gravitational radiation were first studied by Thorne *et al.* [35]. Such oscillations involve linear scalar variations of pressure and density. Only even-parity perturbations of the Regge-Wheeler metric are relevant. The appropriate line element is thus

$$ds^{2} = -e^{\nu(r)} [1 + r^{l}H_{0}(r)e^{i\omega t}Y_{lm}(\phi,\theta)]c^{2}dt^{2} + e^{\lambda(r)} [1 - r^{l}H_{0}(r)e^{i\omega t}Y_{lm}(\phi,\theta)]dr^{2} + [1 - r^{l}K(r)e^{i\omega t}Y_{lm}(\phi,\theta)]r^{2}d\Omega^{2} - 2i\omega r^{l+1}H_{1}(r)e^{i\omega t}Y_{lm}(\phi,\theta)dtdr,$$
(1)

where

$$e^{\lambda(r)} = \frac{1}{1 - 2b(r)} \tag{2}$$

and

$$r\frac{d\nu(r)}{dr} = 2e^{\lambda(r)}\mathbf{Q}(r) \tag{3}$$

$$Q(r) = b(r) + \frac{4\pi G r^2 p(r)}{c^4}$$
(4)

with the boundary condition $\nu(R) = -\lambda(R)$. Above, $b(r) = 2Gm(r)/(c^2r)$, m(r) and p(r) are the enclosed mass and pressure at radius r, respectively. The angular part is characterized by the angular quantum number l and azimuthal quantum number m in the spherical harmonics Y_{lm} ; m is degenerate for the nonrotating NSs we calculate here. Perturbations of the metric are described by the functions H_0 , H_1 , and K. The real part of the complex eigenvalue ω is the oscillation frequency, whereas the imaginary component is the inverse of the damping time (positive) or instability time (negative).

The Lagrangian displacement vector

$$\xi^r = r^{l-1} e^{-\frac{\lambda}{2}} W Y^l_m e^{i\omega t} \tag{5}$$

$$\xi^{\theta} = -r^{l-2} V \partial_{\theta} Y^{l}_{m} e^{i\omega t} \tag{6}$$

$$\xi^{\phi} = -\frac{r^{l-2}}{\sin^2 \theta} V \partial_{\phi} Y^l_m e^{i\omega t}, \qquad (7)$$

describes fluid perturbations inside the star with amplitudes W and V both of which have the dimension $[R]^{2-l}$, where R is the radius of NS. In addition, an auxiliary function X, related to Lagrangian pressure variations, is defined as

$$\Delta p = -r^l e^{-\frac{\nu}{2}} X Y_m^l e^{i\omega t}.$$
(8)

In some range of frequency, the ODEs governing NS oscillation can exhibit a singularity. In order to avoid such a singularity, Lindblom *et al.* [36,37] choose the four degrees of freedom to be H_1 , K, W, and X. Evaluating the two remaining functions H_0 and V in terms of them yields

$$H_{0} = \{8\pi r^{2}e^{-\nu/2}X - [(n_{l}+1)Q - \omega^{2}r^{2}e^{-(\nu+\lambda)}]H_{1} + [n_{l} - \omega^{2}r^{2}e^{-\nu} - Q(e^{\lambda}Q - 1)]K\}(2b + n_{l} + Q)^{-1},$$
(9)

$$V = \left[\frac{X}{\varepsilon + p} - \frac{Q}{r^2} e^{(\nu + \lambda)/2} W - e^{\nu/2} \frac{H_0}{2}\right] \frac{e^{\nu/2}}{\omega^2}, \quad (10)$$

where $n_l = (l-1)(l+2)/2$ and ε is the local energy density. By expanding Einstein's equation to first-order,

the homogeneous linear differential equations for H_1 , K, W and X are [37],

$$r\frac{dH_1}{dr} = -[l+1+2be^{\lambda}+4\pi r^2 e^{\lambda}(p-\varepsilon)]H_1$$
$$+ e^{\lambda}[H_0+K-16\pi(\varepsilon+p)V], \qquad (11)$$

$$r\frac{dK}{dr} = H_0 + (n_l + 1)H_1 + [e^{\lambda}Q - l - 1]K - 8\pi(\varepsilon + p)e^{\lambda/2}W,$$
 (12)

$$r\frac{dW}{dr} = -(l+1)[W + le^{\frac{\lambda}{2}}V] + r^2 e^{\lambda/2} \left[\frac{e^{-\nu/2}X}{(\varepsilon+p)c_{\rm ad}^2} + \frac{H_0}{2} + K\right],$$
(13)

$$r\frac{dX}{dr} = -lX + \frac{(\varepsilon + p)e^{\nu/2}}{2} \\ \times \left\{ (1 - e^{\lambda}Q)H_0 + (r^2\omega^2 e^{-\nu} + n_l + 1)H_1 \\ + (3e^{\lambda}Q - 1)K - \frac{4(n_l + 1)e^{\lambda}Q}{r^2}V - 2\left[\omega^2 e^{\lambda/2 - \nu} + 4\pi(\varepsilon + p)e^{\lambda/2} - r^2\frac{d}{dr}\left(\frac{e^{\lambda/2}Q}{r^3}\right)\right]W \right\},$$
(14)

where c_{ad}^2 is the adiabatic sound speed of NS matter under oscillations. In this work, we approximate this speed of sound with the equilibrium sound speed $c_{eq}^2 = dp/d\epsilon$. Generally, c_{ad}^2 is usually slightly larger than the equilibrium sound speed c_{eq}^2 due to lag in weak equilibrium [38,39], and temperature equilibrium [40,41].

Perturbations at the center of the star r = 0 are subject to the boundary conditions

$$W(0) = 1 \tag{15}$$

$$X(0) = (\varepsilon_0 + p_0)e^{\nu_0/2} \\ \times \left\{ \left[\frac{4\pi}{3} (\varepsilon_0 + 3p_0) - \frac{\omega^2}{l} e^{-\nu_0} \right] W(0) + \frac{K(0)}{2} \right\}$$
(16)

$$H_1(0) = \frac{lK(0) + 8\pi(\varepsilon_0 + p_0)W(0)}{n_l + 1}$$
(17)

$$X(R) = 0. \tag{18}$$

The last boundary condition above is obtained by first solving the two trial solutions with $K(0) = \pm(\varepsilon_0 + p_0)$ and then constructing a linear combination to obtain the correct solution that satisfies the boundary condition X(r=R)=0. The latter boundary condition corresponds to no pressure variations at the surface. By construction, $H_0(0) = K(0)$.

Exterior solutions. Outside the NS, fluid perturbations W, V and X vanish and the metric perturbations follow Zerilli's differential equation

$$d^{2}Z/dr^{*2} = (V_{Z}(r) - \omega^{2})Z.$$
 (19)

The function Z is defined through [42]

$$\begin{pmatrix} K(r) \\ H_1(r) \end{pmatrix} = \begin{pmatrix} g(r) & 1 \\ h(r) & k(r) \end{pmatrix} \begin{pmatrix} Z(r^*)/r \\ dZ(r^*)/dr^* \end{pmatrix},$$

$$g(r) = \frac{n(n+1) + 3nb + 6b^2}{(n+3b)},$$

$$h(r) = \frac{(n-3nb-3b^2)}{(1-2b)(n+3b)},$$

$$k(r) \equiv \frac{dr^*}{dr} = \frac{1}{1-2b},$$
(20)

and an effective potential

$$V_Z(r) = (1-2b)\frac{2n^2(n+1) + 6n^2b + 18nb^2 + 18b^3}{r^2(n+3b)^2}, \quad (21)$$

where $b = GM/(c^2r)$ since m(r > R) = M. We first solve Eqs. (11)–(14) from the stellar center to the surface. Then, we evaluate Z(R) by the matching condition Eq. (20) and use it as the initial boundary condition to solve Eq. (19) from the stellar surface to $r \gtrsim 100$ km. In the far-field limit, the solution Z can be decomposed into incoming (Z_+) and outgoing (Z_-) spherical gravitational radiation:

$$\begin{pmatrix} Z(\omega) \\ dZ/dr^* \end{pmatrix} = \begin{pmatrix} Z_{-}(\omega) & Z_{+}(\omega) \\ dZ_{-}/dr^* & dZ_{+}/dr^* \end{pmatrix} \begin{pmatrix} A_{-}(\omega) \\ A_{+}(\omega) \end{pmatrix},$$

$$Z_{-} = e^{-i\omega r^*} \left[\alpha_0 + \frac{\alpha_1}{r} + \frac{\alpha_2}{r^2} + \mathcal{O}(r^{-3}) \right],$$

$$\frac{dZ_{-}}{dr^*} = -i\omega e^{-i\omega r^*} \left[\alpha_0 + \frac{\alpha_1}{r} + \frac{\alpha_2 + i\alpha_1(1-2b)/\omega}{r^2} + \mathcal{O}(r^{-3}) \right],$$

$$\alpha_1 = \frac{-i(n+1)\alpha_0}{\omega},$$

$$\alpha_2 = \frac{\left[-n(n+1) + iM\omega(3/2 + 3/n) \right]\alpha_0}{2\omega^2}, \quad (22)$$

where $A_+(\omega)$ and $A_-(\omega)$ are the corresponding amplitudes, and Z_+ is the complex conjugate of Z_- .

Numerical notes. To evaluate $A_+(\omega)$, we used the complex-valued ODE solver *zvode* [43]. The solver *zvode* uses implicit Adams method for nonstiff problems and a method based on backward differentiation formulas for stiff problems. The integration steps are automatically adjusted to yield a specified relative error tolerance. In order to take

care of the imaginary part of ω , which is over 1000 times smaller than the real part, we need to keep the relative error of our ODE solver to 10^{-6} for H_1 , K, W, X, and Z. The quantity $A_-(\omega)$ is evaluated by Eq. (22) at $r = 25\omega^{-1}$ and $r = 50\omega^{-1}$ to guarantee convergence within 10^{-6} .

Up to this point, we have discussed the ODEs and boundary conditions for the initial value problem of all perturbation functions with a given oscillation frequency ω . The eigenvalue problem is defined by the pure outgoing gravitational wave boundary condition at far-field, $A_+(\omega) = 0$. In order to solve the eigenvalue problem, we use a complex root finding algorithm which takes about 8 Newton-Raphson iterations to converge.

By solving the eigenvalue problem we can calculate even parity quasinormal modes of any order (n = 0, 1, etc.), and angular number ($\ell - 2, 3, \text{etc.}$). Radial perturbation functions can have different number of turnovers (nodes) n for different quasinormal modes. The n = 0 modes that have no nodes are referred to as the f-modes, whereas those with n = 1, 2, etc., have the corresponding number of nodes and are termed as the p-modes. While we calculate f- and p-modes of arbitrary order n, in this work we compute the $\ell = 2$ quasinormal f-mode (n = 0 of W and V) and the lowest order p-mode (n = 1 and $\ell = 2$ of W and V) as frequencies of higher order p-modes are too large compared with the detection limits. Henceforth, we will refer to the p-modes with n = 1 as p_1 modes.

The nonradial modes calculated by our codes are in agreement to four significant digits with the results given in the tables of the pioneering works of [23,44,45] for f- and p-modes as well as the discontinuity g-mode [3] and the compositional g-mode [2]. Profiles of the f- and p-modes will be presented in the section on results.

A. Relativistic Cowling approximation

In Newtonian theory of stellar pulsations, the perturbation of the gravity field is neglected for fluid modes. This simplification is known as the Cowling approximation [46]. In the relativistic theory, the perturbation of the GR metric is often neglected as well, which leads to the *relativistic* Cowling approximation [47]. The relativistic Cowling equations are obtained by setting $H_0 = H_1 = K = 0$ in Eqs. (10), (13), (14), and furthermore, dropping the term $-4\pi(\varepsilon + p)^2 e^{(\nu+\lambda)/2}W$ in Eq. (14). These simplifications lead to [2],

$$\frac{dW}{d\ln r} = -(l+1)[W - le^{\nu+\lambda/2}U] - \frac{e^{\lambda/2}(\omega r)^2}{c_{ad}^2} \left[U - \frac{e^{\lambda/2}Q}{(\omega r)^2}W\right], \quad (23)$$

$$\frac{dU}{d\ln r} = e^{\lambda/2 - \nu} [W - le^{\nu - \lambda/2}U], \qquad (24)$$

where $W = e^{\lambda/2} r^{1-l} \xi^r$ and $U = -e^{-\nu} V = r^{-l} \omega^{-2} \delta p / (\varepsilon + p)$, ξ^r are radial Lagrangian displacements defined in Eq. (5) and δP is the Eulerian perturbation of pressure, which is related to the Lagrangian perturbation by $\Delta P = \delta P - (\varepsilon + p) \frac{d\Phi}{dr} \xi^r$. The boundary conditions can be written explicitly as,

$$\left. \frac{W}{U} \right|_{r=0} = l e^{\nu|_{r=0}} \tag{25}$$

$$\left. \frac{W}{U} \right|_{p=0} = \frac{\omega^2 R^3}{GM} \sqrt{1 - \frac{2GM}{c^2 R}}.$$
(26)

These equations determine the eigenmode frequency of the oscillation in the relativistic Cowling approximation.

III. EQUATIONS OF STATE

We have considered a diverse set of EOSs for charge neutral and β -equilibrated neutron star matter that are obtained using relativistic and nonrelativistic mean-field models. Two different variants of the relativistic mean-field (RMF) models: (1) models with nonlinear self and/or mixed interaction terms with constant coupling strengths, and (2) models with only linear interaction terms, but density-dependent coupling strengths have been employed. The RMF models with density-independent coupling considered are BSR2, BSR6 [48,49], GM1 [50], NL3 [51], NL3ωρ03 [52], IOPB-I [53,54], G3 [54,55], TM1 [56], and FSUG [57]. The RMF models with densitydependent couplings are DD2 [58], DDH δ [59], and DDME2 [60]. The nonrelativistic mean-field models considered employ the Skyrme Hartree-Fock (SHF) approach and they are SKa, SKb [61], SkI2, SkI3, SkI4, SkI5 [62], SkI6 [63], SLY2, SLY9 [64], SLY230a [65], SLY4 [66], SkMP [67], SKOp [68], KDE0V1 [69], SK255, SK272 [70], Rs [71], BSk20, BSk21 [72], BSk22, BSk23, BSk24, and BSk25 [73].

The EOS for the outer crust region is taken to be the one obtained by Baym-Pethick-Sutherland [74]. The EOSs for the inner crust in the case of RMF models are determined within a Thomas-Fermi approach up to the crust-core transition density. In the case of SHF models, the EOSs for the inner crust are constructed with the compressible liquid-drop model [75,76]. These unified EOSs models closely reproduce the properties of finite nuclei, nuclear matter and neutron stars [53,55,76]. Moreover, these EOSs are causal [77] and support a 2.0 M_{\odot} star [78]. All of the employed unified EOSs are for $npe\mu$ matter, and apply from the neutron star crust to its core.

The SHF and RMF EOSs used are displayed in terms of their pressure-energy density relations in Fig. 1. The inset in this figure contrasts the SHF and RMF EOSs with the chiral EFT results of Ref. [34] up to $2\rho_0$. Note that many SHF EOSs lie within the 2σ error estimates of the chiral

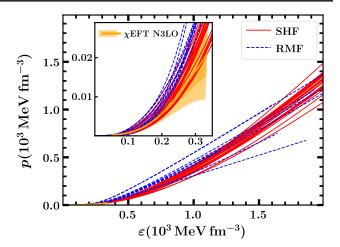


FIG. 1. Pressure versus energy density for a representative set of EOSs corresponding to the SHF (red solid) and RMF (blue dashed) models considered in the present work. The orange region in the inset shows results for the chiral EFT $\pm 1\sigma$ and $\pm 2\sigma$ bounds up to twice saturation density [34].

EFT results, several RMF EOSs fall outside these limits. Such EOSs are nevertheless included in our analyses for the sake of comparison and completeness.

The behavior of EOS is often understood in terms of various nuclear matter parameters for a given EOS. The lower order nuclear matter parameters, govern the behavior of EOS at lower densities, are strongly correlated with several bulk properties of finite nuclei. The higher order nuclear matter parameters are expected to be correlated with the bulk properties of NS. These parameters are evaluated as follows. For densities up to $2\rho_0$ - $3\rho_0$ and for neutron-proton asymmetry $\delta = \frac{\rho_n - \rho_p}{\rho}$, ($\rho = \rho_n + \rho_p$), where ρ_n and ρ_p are the neutron and proton densities, respectively, the energy per nucleon as a function of density ρ and asymmetry δ can be expressed as,

$$e(\rho,\delta) = e_{\rm snm}(\rho) + e_{\rm sym}(\rho)\delta^2 + \mathcal{O}(\delta^4), \qquad (27)$$

$$e_{\rm snm}(\rho) = e_0 + \frac{K_0}{2}x^2 + \frac{Q_0}{6}x^3 + \mathcal{O}(x^4)$$
 (28)

$$e_{\rm sym}(\rho) = J_0 + L_0 x + \frac{K_{\rm sym,0}}{2} x^2 + \mathcal{O}(x^3),$$
 (29)

where $x = \left(\frac{\rho - \rho_0}{3\rho_0}\right)$. The binding energy e_0 , incompressibility K_0 , and the skewness coefficient Q_0 can be determined from the energy per nucleon for the symmetric nuclear matter $e_{\text{snm}}(\rho)$. Likewise, the symmetry energy coefficient J_0 , its slope L_0 and the curvature $K_{\text{sym},0}$ of the symmetry energy can be determined from $e_{\text{sym}}(\rho)$. All the parameters appearing in the right hand side of Eqs. (28) and (29) are evaluated at the saturation density ρ_0 . Once a functional form for $e(\rho, \delta)$ is known, the EOS for the β -equilibrated matter for near-nuclear densities can be obtained by adding

the ideal gas contributions from electrons and muons so that the conditions of chemical equilibrium and charge neutrality are satisfied.

The parametrization in Eqs. (27)–(29) is valid only for densities such that $x \ll 1$. These equations are employed here only to define the nuclear matter parameters. In constructing EOSs relevant for NS structure, the full equations from the various SHF and RMF models considered here have been used.

IV. RESULTS AND DISCUSSION

The values of the EOS parameters at saturation density show a diverse behavior across the models [76]. In the present study, we shall investigate the correlations between the NS observables and saturation properties of matter expressed via parameters such as K_0 , Q_0 , L_0 and $K_{\text{sym},0}$. We shall also consider the correlations of NS properties with the pressure of β -equilibrated matter at densities in the range $1.0-2.5\rho_0$.

A. Masses and radii of neutron stars

Figure 2 shows mass-radius curves obtained by solving the TOV equations in general relativity [79,80] with the various EOSs from SHF and RMF models used as input data. Results for the SHF models are shown by red lines, whereas, those from the RMF models are in blue dashed lines. The mass of a NS increases with increasing central density up to the maximum mass. The "x" s marked on the curves indicate the maximum masses of the various EOSs

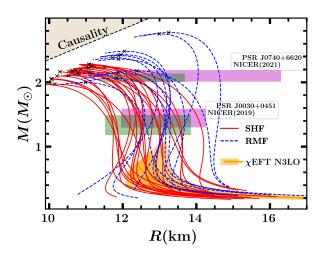


FIG. 2. The NS mass-radius relationships obtained for the EOSs for SHF and RMF models as shown in Fig. 1. The RMF models give higher masses than SHF models. The lower boxes at slightly different central masses show the constraints on mass and radius from NICER (2019) data of PSR J0030 + 0451 [81,82]. The upper horizontal bands at the same central mass (bands shifted for clarity) show the NICER data with x-ray multimirror (NICER XMM-Newton 2021) observations of PSR J0740 + 6620 [83,84]. The orange region shows results for the chiral EFT $\pm 1\sigma$ and $\pm 2\sigma$ bounds up to twice saturation density [34].

shown in Fig. 1. The orange region shows results of the chiral EFT calculations up to the maximum mass such EOSs can support. Note that without any extrapolation of the chiral EFT EOS beyond $2\rho_0$, the maximum mass falls well below even the canonical value of 1.4 M_{\odot} .

In Fig. 2, we have also shown the observational data and confirmed that all the SHF and RMF EOSs considered in this work could predict stars $\geq 2 M_{\odot}$. The lower boxes show the constraint on the mass and radius from the Neutron star Interior Composition Explorer (NICER) data of PSR J0030 + 0451. From the data analysis of this NS, Miller et al. reported that the mass-radius of the pulsar therein as $M = 1.44^{+0.15}_{-0.14} M_{\odot}$ and $R = 13.02^{+1.24}_{-1.06}$ km [81], whereas Riley *et al.* gave it as $M = 1.34^{+0.15}_{-0.16} M_{\odot}$ and R = $12.71^{+1.14}_{-1.19}$ km [82]. Cromartie *et al.* [85] and Antoniadis et al. [78] used radio observations from PSR J0740 + 6620 to determine the NS mass as $M = 2.14^{+0.1}_{-0.09} M_{\odot}$ and $M = 2.01 \pm 0.04 M_{\odot}$, respectively. The model-averaged estimate of the mass of this pulsar by Fonseca et al. [83] gives the lower limit for the maximum mass of the NS as $2.08^{+0.07}_{-0.07} M_{\odot}$. With NICER and X-ray Multi-Mirror (XMM-Newton) observations of the same pulsar, Miller et al. and Riley et al. infer the radius as $R = 13.7^{+2.6}_{-1.5}$ km [84] and $R = 12.39^{+1.30}_{-0.98}$ km [86], respectively.

B. f-mode and tidal deformabilities of a neutron star

The historical event of the binary neutron star merger (BNS), GW170817, started a new era in multi-messenger astronomy. This event gave important information about the tidal deformability of a NS. The later stage of the inspiring phase of the NS-NS merger creates a strong gravitational field, which deforms a NS's multipolar structure. This is quantified by the dimensionless tidal deformability parameter,

$$\Lambda = \frac{2}{3}k_2C^{-5},$$
 (30)

where, k_2 , is the tidal Love number [87,88]. As $k_2 \propto R/M$, Λ varies as the sixth power of R [77,89]. The tidal deformability of canonical neutron star $\Lambda_{1.4} = 190^{+390}_{-120}$ is extracted from the combined tidal deformability of binary neutron stars [90]. It is interesting to know how the tidal deformability helps constrain the *f*-mode oscillations, thereby inferring the properties and underlying EOS through an inverse approach. Figure 3 shows the dimensionless tidal deformability Λ as a function of *f*-mode frequency obtained by varying the central density of the star. The later quantity is obtained within the Cowling approximation. Our results demonstrate that the tidal deformability has a strong dependence on *f*-mode fre quency. Both the quantities *f*-mode and Λ are anticorrelated to each other.

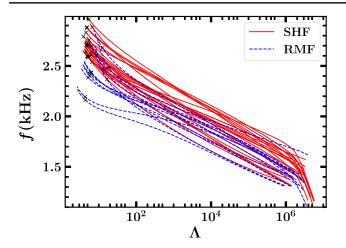


FIG. 3. The Cowling f-mode frequency versus the tidal deformability parameter for the NSs obtained by varying the central density. The crosses on the curves indicate maximum mass configurations with the unstable branches extending toward the left.

In Newtonian physics, the *f*-mode frequency is related to the stellar average density M/R^3 [91,92]. In Fig. 4, normalized eigenvalues with average density $\omega(R^3/M)^{1/2}$, as a function of NS mass for each SHF and RMF EOSs are plotted. We see that results for most of the EOSs roughly preserve the scaling relation $1.1 \leq \omega(R^3/M)^{1/2} \leq 1.6$ for $M > 1 M_{\odot}$, which is comparable to results for the Tolman VII (1.155) and Buchdal (1.237) EOSs, and larger than the incompressible EOS (0.894) [3]. Furthermore, it is interesting to notice that the normalized eigenvalues with the average density of *f*-modes are independent of the adopted EOSs. Therefore, it is not easy to distinguish the EOSs with the help of observation of stellar properties [93].

Table I summarizes results of the essential NS properties: canonical and maximum masses (in M_{\odot}), their corresponding radii R (in km), the dimensionless tidal deformability Λ ,

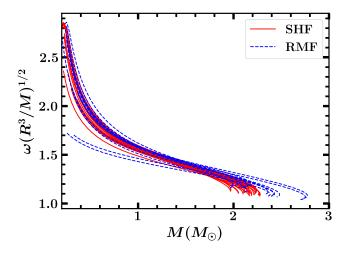


FIG. 4. Normalized Cowling f-mode frequency versus NS mass.

compactness C, f-mode frequency (in kHz) and its damping time for QNMs.

C. Pearson's correlation coefficients

Linear correlations between any given pair of quantities is measured by Pearson's correlation coefficient defined as [94]

$$r(a,b) = \frac{\sigma_{ab}}{\sqrt{\sigma_{aa}\sigma_{bb}}} \tag{31}$$

with the covariance, σ_{ab} , given by

$$\sigma_{ab} = \frac{1}{N_m} \sum_i a_i b_i - \left(\frac{1}{N_m} \sum_i a_i\right) \left(\frac{1}{N_m} \sum_i b_i\right), \quad (32)$$

where the index *i* runs over the number of models N_m [95]. In what follows, a_i and b_i correspond to the NS properties for a fixed mass obtained for the different models. A correlation coefficient close to unity in absolute value indicates a strong linear relation between the pair of quantities that are considered.

We present the correlation matrices as heat maps in Figs. 5(a) and 5(b) for NS properties, nuclear matter properties, and pressure for beta-equilibrated matter. The NS properties considered are the f- and p_1 -mode frequencies, radii, and tidal deformability at fixed masses. For comparison, the f- and p_1 -mode frequencies obtained with the Cowling approximation and full GR are also shown. The inferences for Cowling approximation as shown in Fig. 5(a) are as follows:

- (1) The *p*-mode frequency for a NS with 1.4 M_{\odot} is strongly correlated with L_0 . The radius, tidal deformality and *f*-mode frequency for a NS with 1.4 M_{\odot} are moderately correlated with L_0 and $K_{\rm sym,0}$ [77,96]. consideration.
- (2) The beta-equilibrated matter pressure corresponding to two times the saturation density has a substantial correlation with $f_{1.4}$, whereas the correlation becomes marginally stronger at higher masses; and
- (3) The *f*-mode frequency also strongly correlates with the corresponding tidal deformability and radius [97]. However, the p_1 -mode frequency is only moderately correlated with tidal deformability, but displays a strong correlation with the slope L_0 of symmetry energy curve.

A similar analysis is made for f- and p_1 -mode values obtained by the full GR approach as shown in Fig. 5(b). The damping time that appears only in full GR is correlated with various quantities associated with the EOS in the following manner:

(1) The damping time $\tau_{1.4}^{f}$ is strongly correlated with beta-equilibrated matter pressure at $2\rho_0$, $R_{1.4}$, and $\Lambda_{1.4}$; and

TABLE I. Values of neutron star properties: maximum mass (M_{\odot}) , radius at the maximum mass R_{max} (km) and radius at the canonical mass $R_{1.4}$ (km), compactness parameter $C_{1.4}$ and the dimensionless tidal deformability for canonical mass, $\Lambda_{1.4}$. The values of the *f*-mode and p_1 -mode frequencies (kHz) are obtained by using the Cowling approximation and a full general relativistic treatment for the EOSs considered in this work. The values of damping time $\tau_{1.4}$ (s) are also listed.

						Cowling approximation		General relativity					
EOS	M _{max}	<i>R</i> _{max}	<i>R</i> _{1.4}	<i>C</i> _{1.4}	$\Lambda_{1.4}$	$f_{\rm max}$	$f_{1.4}$	$\nu_{1.4}^{p_1}$	$f_{\rm max}$	$f_{1.4}$	$ au_{1.4}^f$	$ u_{1.4}^{p_1}$	$ au_{1.4}^{p_1}$
SKa	2.208	10.853	12.906	0.160	568.694	2.670	2.114	5.867	2.382	1.684	0.251	5.391	4.666
SKb	2.188	10.621	12.198	0.169	474.683	2.702	2.212	6.551	2.415	1.752	0.232	6.006	5.626
SkI2	2.163	11.047	13.474	0.153	775.670	2.639	1.976	5.449	2.352	1.572	0.289	4.964	4.401
SkI3	2.240	11.241	13.545	0.153	789.865	2.586	1.979	5.613	2.302	1.565	0.291	5.140	5.354
SkI4	2.169	10.639	12.363	0.167	472.443	2.713	2.212	6.503	2.415	1.754	0.232	5.973	5.514
SkI5	2.240	11.499	14.074	0.147	1000.071	2.537	1.868	5.184	2.282	1.478	0.328	4.718	4.909
SkI6	2.190	10.717	12.481	0.166	490.162	2.694	2.192	6.443	2.397	1.737	0.236	5.923	5.657
SLY2	2.053	10.082	11.773	0.176	310.385	2.877	2.388	6.783	2.578	1.916	0.195	6.243	4.245
SLY230a	2.099	10.209	11.822	0.175	332.692	2.831	2.371	6.960	2.513	1.892	0.200	6.418	5.187
SLY4	2.050	10.050	11.694	0.177	299.732	2.884	2.406	6.861	2.591	1.931	0.192	6.314	4.273
SLY9	2.156	10.630	12.457	0.166	453.543	2.728	2.223	6.351	2.436	1.770	0.227	5.852	4.984
SkMP	2.107	10.522	12.487	0.166	482.124	2.758	2.183	6.051	2.467	1.747	0.234	5.536	4.068
SKOp	1.973	10.152	12.116	0.171	363.930	2.884	2.294	6.163	2.587	1.855	0.208	5.633	3.160
KDE0v1	1.969	9.866	11.615	0.178	266.465	2.961	2.444	6.712	2.664	1.978	0.184	6.169	3.406
SK255	2.144	10.774	13.135	0.157	589.750	2.710	2.082	5.519	2.413	1.670	0.256	5.059	3.787
SK272	2.231	11.006	13.304	0.155	647.483	2.641	2.052	5.550	2.351	1.637	0.266	5.103	4.480
Rs	2.116	10.796	12.921	0.160	594.582	2.698	2.084	5.697	2.424	1.667	0.257	5.195	3.942
BSk20	2.165	10.288	11.719	0.176	322.916	2.790	2.389	7.081	2.506	1.904	0.198	6.536	5.560
BSk21	2.278	11.080	12.539	0.165	520.829	2.599	2.189	6.787	2.314	1.719	0.241	6.282	8.148
BSk22	2.265	11.175	13.015	0.159	633.050	2.589	2.090	6.191	2.307	1.646	0.263	5.711	6.638
BSk23	2.271	11.136	12.799	0.162	576.473	2.593	2.135	6.459	2.307	1.678	0.253	5.968	7.295
BSk24	2.279	11.086	12.547	0.165	522.583	2.598	2.188	6.784	2.311	1.717	0.241	6.280	8.173
BSk25	2.224	11.072	12.344	0.167	485.592	2.609	2.228	7.135	2.314	1.744	0.234	6.613	9.451
BSR2	2.383	11.728	12.796	0.162	743.777	2.435	2.025	6.117	2.142	1.583	0.285	5.676	8.671
BSR6	2.430	11.946	13.229	0.156	825.331	2.401	1.966	5.425	2.117	1.551	0.297	5.027	6.546
GM1	2.361	11.884	13.680	0.151	909.926	2.435	1.931	5.618	2.159	1.516	0.311	5.158	6.727
NL3	2.774	13.245	14.601	0.142	1284.080	2.162	1.793	5.095	1.909	1.400	0.368	4.699	8.311
NL3 $\omega \rho 03$	2.753	12.994	13.722	0.151	948.459	2.193	1.953	6.167	1.935	1.504	0.316	5.833	16.933
TM1	2.179	12.384	14.249	0.145	1059.437	2.368	1.855	5.139	2.086	1.465	0.334	4.705	5.573
DD2	2.418	11.884	13.151	0.157	695.868	2.426	2.062	6.183	2.148	1.612	0.274	5.779	9.386
$DDH\delta$	2.138	11.113	12.591	0.164	589.032	2.606	2.135	6.714	2.299	1.671	0.255	6.165	7.855
DDME2	2.483	12.053	13.190	0.157	715.231	2.385	2.058	6.293	2.106	1.601	0.278	5.923	11.674
IOPB-I	2.149	11.891	13.288	0.156	694.552	2.463	2.048	5.849	2.139	1.612	0.274	5.455	7.185
G3	1.997	10.986	12.586	0.164	465.918	2.679	2.208	6.178	2.369	1.760	0.230	5.724	4.817
FSUG	2.066	11.830	13.155	0.157	634.019	2.485	2.097	6.147	2.175	1.645	0.263	5.787	8.172

(2) The damping time $\tau_{1.4}^{p_1}$ is moderately correlated with beta-equilibrated matter pressure at 2.5 ρ_0 , and Q_0 .

D. Correlations involving pressure

The analysis of GW170817 has provided pivotal information about the tidal deformability and pressure as a function of density [98]. The behavior of the pressure at twice nuclear saturation density is measured at $21.84^{+16.85}_{-10.61}$ MeV fm⁻³ at the 90% confidence limit [98]. In Fig. 6 we plot the $f_{1.4}$, $\Lambda_{1.4}$, and $R_{1.4}$ for NS with 1.4 M_{\odot} mass versus pressure at $2\rho_0$ for the sets of SHF (red stars) and RMF (blue stars) models considered. The thick solid gray line in the figure is obtained by linear regression and the correlation coefficients are displayed for each case considered. The expressions obtained by fitting the variation of pressure $P(2\rho_0)$ with NS properties using linear regression are:

$$\frac{P(2\rho_0)}{\text{MeV fm}^{-3}} = 83.24 - 27.35 \frac{f1.4}{\text{kHz}}$$
(33)

$$\frac{P(2\rho_0)}{\text{MeV fm}^{-3}} = 12.87 + 0.02\Lambda_{1.4}$$
(34)

$$\frac{P(2\rho_0)}{\text{MeV fm}^{-3}} = -52.27 + 6.02 \frac{R1.4}{\text{km}}$$
(35)

From the heat map Fig. 5(a), we noticed that the correlations between the *f*-mode and pressure $P(\rho_0)$ of beta-equilibrated matter decrease with the increasing

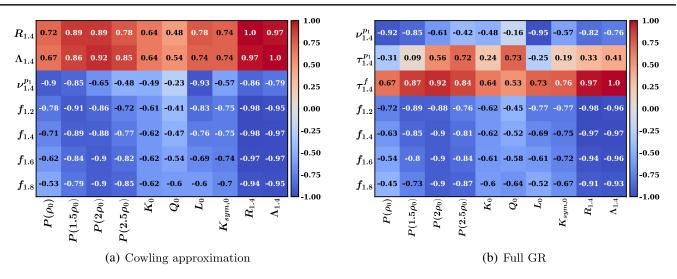


FIG. 5. Heat map depicting the correlation of nuclear matter parameters to neutron star properties. The f- and p_1 -mode frequencies are obtained within (a) the Cowling approximation and (b) full GR.

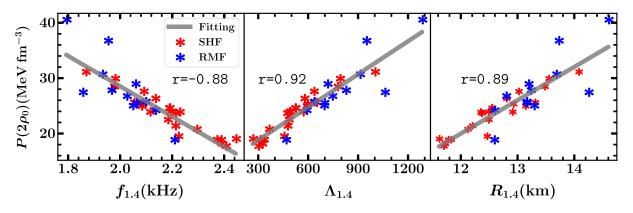


FIG. 6. Pressure at twice the saturation density plotted against *f*-mode frequency in Cowling approximation, tidal deformability and radius calculated for 1.4 M_{\odot} neutron star using SHF and RMF models. The thick solid gray line gives the best fit. Values of Pearson's coefficient *r* are as indicated.

neutron star mass and are not significantly strong to make a meaningful statement. However, the correlations of *f*-mode frequencies with $P(2\rho_0)$ for beta-equilibrated matter are quite strong (r = -0.86 to -0.90). The correlations are marginally higher for larger NS mass.

Figure 7 shows the frequency and damping time of 1.4 M_{\odot} star, which is obtained with full GR calculations done for all EOSs considered in this work. We note that the correlation between $P(2\rho_0)$ and $f_{1.4}$ is almost identical as in the case of the Cowling approximation. Thus, we look into the correlations of the damping time (imaginary part of the eigenvalue) with the pressure $P(2\rho_0)$ of beta-equilibrated matter. The behavior is qualitatively similar to that for $\Lambda_{1.4}$ as shown in Fig. 6 exhibiting a strong correlations between $P(2\rho_0)$ and $\tau_{1.4}$. We have obtained following expressions from linear regressions:

$$\frac{P(2\rho_0)}{\text{MeV fm}^{-3}} = 79.10 - 32.09 \frac{f_{1.4}^{\text{GR}}}{\text{kHz}}$$
(36)

$$\frac{P(2\rho_0)}{\text{MeV fm}^{-3}} = -2.41 + 106.93 \frac{\tau_{1.4}^f}{\text{sec}}.$$
 (37)

Finally, in Fig. 8, we plot the frequency of p_1 -mode versus pressure at saturation density and slope of the

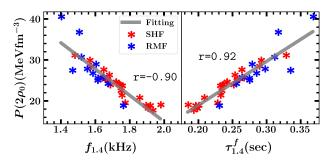


FIG. 7. Same as Fig 6, but, for the f-mode frequency and damping time within full GR. Values of Pearson's coefficient r are as indicated.

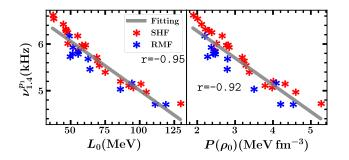


FIG. 8. The p_1 -mode frequency $\nu_{1,4}^{p_1}$ versus symmetry energy slope parameter L_0 and pressure at saturation density obtained for NS mass 1.4 M_{\odot} within full GR. Values of Pearson's coefficient *r* are as indicated.

symmetry energy L_0 for our representative sets of SHF and RMF models. It is interesting to note that the $\nu_{1.4}^{p_1} - L_0$ correlation is stronger than the $f_{1.4} - L_0$ correlation. Similar trends are observed for the cases of $\nu_{1.4}^{p_1} - P(\rho_0)$ and $f_{1.4} - P(\rho_0)$ correlations [see Figs. 5(a) and 5(b)]. These correlations indicate that the p_1 -mode frequency is more sensitive to the isovector EOS parameters L_0 and pressure at saturation density. The correlations involving p_1 -mode frequency take the form

$$\frac{\nu_{1.4}^{p_1}}{\text{kHz}} = 7.12 - 0.02 \ \frac{L_0}{\text{MeV}} \tag{38}$$

$$\frac{\nu_{1.4}^{p_1}}{\text{kHz}} = 7.43 - 0.58 \ \frac{P(\rho_0)}{\text{MeV fm}^{-3}}.$$
 (39)

In summary, we notice from the various correlations that the information containing the f- and p_1 -mode frequencies are complementary. These modes probe different density regions of the NS. The f-mode frequency is more sensitive to the region at $2\rho_0$, and the p_1 -mode frequency is more sensitive to the region of the NS in the vicinity of the outer core. The reason for this is that the p_1 -mode oscillation peaks stronger at the stellar surface than the f-mode, see Fig. 13.

V. CRITICAL ANALYSIS OF CORRELATIONS

Correlations of $R_{1.4}$ and $\Lambda_{1.4}$ with L_0 and $K_{\text{sym,0}}$ have also been reported in several earlier investigations [97,99–103]. The EOSs employed in these studies range from nonparametric [102], parametric [100], and physics-based models [96,101]. While in some cases, constraints imposed by bulk nuclear properties have been used [96,100,101], other cases have also imposed those provided by the bulk properties of nuclei through the constraints on nuclear matter parameters assuming them to be independent of each other. The sample sizes used in these works also differ. In what follows, we first explore the dependence on the sample sizes for the EOSs used in our work, and thereafter recount the main findings in the above mentioned studies.

A. Dependence on the sample sizes

The correlation systematics, up to a large extent, is also driven by the selection criteria of models. Even not too large a number of models but having diverse behavior, if randomly selected, may serve the purpose[104]. The various models obtained by systematically varying one or few of the base model introduces a strong bias and usually result in large correlations under consideration.

We investigate how the selection of EOSs affects the correlations of $\Lambda_{1.4}$ and $R_{1.4}$ with L_0 and $K_{\text{sym},0}$. For this purpose, sets of 10, 20, and 30 EOS randomly selected from our pool of 35 EOSs corresponding to the SHF and RMF models are constructed. The distribution of correlation coefficients are studied using 1500 such samples. In Fig. 9, results obtained for sets of 20 EOSs are displayed. The mean and standard deviations for the distributions of correlation coefficients corresponding to different number of EOS models are presented in Table II. The standard deviations are found to decrease with increase in number of EOSs in a sample, but the mean values show only marginal changes.

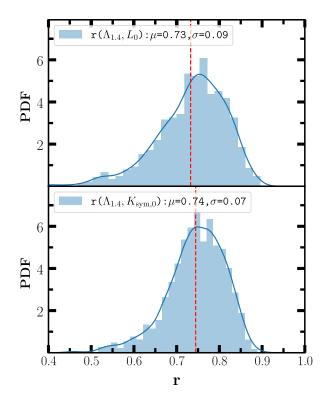


FIG. 9. The distributions of correlation coefficients for $\Lambda_{1.4}$ with L_0 and $K_{\text{sym},0}$ obtained using 1500 samples. Each sample consists of a set of 20 models selected randomly from the pool of 35 SHF and RMF models considered in the previous section. The dashed red vertical line indicates the mean value.

TABLE II. The mean and standard deviations for the distributions of correlation coefficients for $\Lambda_{1,4}$ and $R_{1,4}$ with L_0 and $K_{\text{sym},0}$ obtained with ensembles of 10, 20, and 30 models. Results for the correlations of L_0 and $K_{\text{sym},0}$ with $P(\frac{2}{3}\rho_0)$ and $P(2\rho_0)$ are also presented.

			Number of EOSs		
		10	20	30	
$\Lambda_{1.4}$	$L_0 \\ K_{sym,0}$	$\begin{array}{c} 0.7 \pm 0.18 \\ 0.73 \pm 0.15 \end{array}$	$\begin{array}{c} 0.73 \pm 0.09 \\ 0.74 \pm 0.07 \end{array}$	$\begin{array}{c} 0.74 \pm 0.04 \\ 0.74 \pm 0.03 \end{array}$	
<i>R</i> _{1.4}	$L_0 \\ K_{ m sym,0}$	$\begin{array}{c} 0.76 \pm 0.15 \\ 0.71 \pm 0.17 \end{array}$	$\begin{array}{c} 0.78 \pm 0.07 \\ 0.73 \pm 0.08 \end{array}$	$\begin{array}{c} 0.78 \pm 0.03 \\ 0.74 \pm 0.04 \end{array}$	
L_0	$\begin{array}{c} P(\frac{2}{3}\rho_0) \\ P(2\rho_0) \end{array}$	$\begin{array}{c} 0.94\pm0.04\\ 0.61\pm0.22\end{array}$	$\begin{array}{c} 0.94\pm0.02\\ 0.62\pm0.12\end{array}$	$\begin{array}{c} 0.94 \pm 0.01 \\ 0.62 \pm 0.06 \end{array}$	
K _{sym,0}	$\begin{array}{c} P(\frac{2}{3}\rho_0) \\ P(2\rho_0) \end{array}$	$\begin{array}{c} 0.34 \pm 0.36 \\ 0.74 \pm 0.15 \end{array}$	$\begin{array}{c} 0.38 \pm 0.19 \\ 0.73 \pm 0.08 \end{array}$	$\begin{array}{c} 0.39 \pm 0.09 \\ 0.73 \pm 0.04 \end{array}$	

The distributions of correlation coefficients for the correlations of L_0 and $K_{\text{sym},0}$ with the pressures $P(\frac{2}{3}\rho_0)$ and $P(2\rho_0)$ are also subjected to a similar analysis. The trend for $K_{\text{sym},0} - P$ correlations is opposite to that obtained for the $L_0 - P$ correlations. The $K_{\text{sym},0}$ is better correlated with $P(2\rho_0)$ than with $P(\frac{2}{3}\rho_0)$ since as the density increases, the contribution to the pressure from the $K_{\text{sym},0}$ increases faster compared to the ones for L_0 .

B. Correlation findings in earlier works

The correlations of various NS properties with nuclear matter parameters were studied using large set of RMF models in Ref. [97]. The coupling constants that appear in the effective Lagrangian were determined from various nuclear matter parameters. Values of these nuclear matter parameters were drawn from uniform distributions with their ranges guided by available data on finite nuclei assuming them to be uncorrelated with each other. The correlations of $R_{1,4}$ and $\Lambda_{1,4}$ with L_0 were found to be very weak. A similar investigation performed in Ref. [99] using metamodels [104] also yielded weak correlations of the combined tidal deformability $\tilde{\Lambda}$ with L_0 . However, the correlations of Λ with $K_{\text{sym},0}$ was stronger than those with L_0 . The values of $\tilde{\Lambda}$ are expected to be strongly correlated with $\Lambda_{1,4}$ [105,106]. The $\Lambda_{1,4}$ in Ref. [100] was found to be moderately sensitive to the L_0 and $K_{\text{sym},0}$ within a metamodel. The nuclear matter parameters in Ref. [100] were considered to have Gaussian distributions with the mean and standard deviations obtained by combining the results from the SHF and RMF models fitted to some selected properties of finite nuclei. The parameters were further constrained using current estimates for $\Lambda_{1.4} = 190^{+390}_{-120}$ that led to very weak correlations in the values of L_0 and $K_{\text{svm.0}}$. Reference [103] presented an interesting study on the correlations of $R_{1.4}$ with L_0 and $K_{\text{sym},0}$ obtained by combining the impact of PREX-II and Radio/NICER/ XMM-Newton's mass-radius measurement of PSR J0740 + 6620 on the dense matter EOS. The EOSs employed in Ref. [103] were obtained using Taylor expansion up to $1.25\rho_0$ and piece wise polytrope (PP) were used at higher densities. It was shown that the $R_{1.4}$ - L_0 correlations somewhat improves with the increase in the L_0 - $K_{\text{sym},0}$ correlations which is enforced by demanding higher accuracy in the neutron-skin measurement of PREX-II for the ²⁰⁸Pb nucleus. The strong correlations of $\Lambda_{1.4}$ with L_0 reported in Refs. [96,107] for the SHF models stem from the model parameters informed by the bulk properties of finite nuclei. Similar conclusions were drawn for the RMF models fitted to data on finite nuclei [101].

The outcomes described above are summarized in Table III for the sake of convenience. It seems that the correlations of $R_{1,4}$ and $\Lambda_{1,4}$ with various symmetry energy parameters are sensitive to the joint distribution of the nuclear matter parameters that enter into the investigation. The nuclear matter parameters drawn from uncorrelated uniform distributions tend to yield weaker correlation of $R_{1.4}$ and $\Lambda_{1.4}$ with L_0 and $K_{\text{sym},0}$. On the other extreme, models fitted to finite nuclei yield stronger correlations. The bulk properties of finite nuclei not only constrain the values of few low order nuclear matter parameters, but also introduce the correlations among them [96]. For instance, the values of isoscalar giant monopole resonance energies impose stringent constraints on the slope of incompressibility coefficient at crossing density (~0.7 ρ_0) that can be expressed in terms of K_0 and Q_0 [108,109]. The correlations between L_0 and $K_{\text{sym},0}$ have also been extensively studied using mean field models such as SHF and RMF [110–112] and these correlations were found to be strong.

TABLE III. Overview of the correlations of $R_{1.4}$ and $\Lambda_{1.4}$ with the symmetry energy parameters L_0 and $K_{\text{sym},0}$ obtained using different models. The model parameters are determined either in terms of the nuclear matter parameters or by fitting directly some selected properties of finite nuclei. The nuclear matter parameters are assumed to have uniform (U), Gaussian (G) or Hybrid (H) distributions. Furthermore, these parameters may be uncorrelated (Unc) or correlated (Cor); see the text for details. The 'W', 'M', and 'S' denote the weak ($r \le 0.5$), moderate ($0.5 < r \le 0.75$), and strong ($r \ge 0.75$), correlations.

Model	Distribution NMPs	L_0	K _{sym,0}	References
RMF	U-Unc	W		[97]
Metamodel	U-Unc	W	S	[99]
Metamodel	G-Unc	Μ	М	[100]
Taylor $+$ PP	H-Unc	W	W	[103]
SHF	G-Unc	Μ	М	[96]
SHF	G-Cor	S	S	[96]
SHF	Finite nuclei	S	S	[107]
RMF	Finite nuclei	S	S	[101]

The existence of universal correlations among various symmetry energy parameters J_0 , L_0 and $K_{\text{sym},0}$ which are independent of the details of the nuclear forces used in the calculation has been demonstrated [113]. Given the above conflicting findings in the literature, it appears that the dependence of $R_{1.4}$ and $\Lambda_{1.4}$ on L_0 and other higher order nuclear matter parameters are not yet conclusive. Detailed analysis must be done in this regard for arriving at some meaningful conclusions.

VI. DAMPING TIMES OF QNMS IN GENERAL RELATIVITY

We have computed the damping time of the *f*-modes constructed from the EOSs of RMF and SHF models. The dependence of the damping time on the NS mass is shown in Fig. 10. For a typical NS, the frequency of the *f*-mode is around 1–3 kHz, whereas their damping times τ_f can be a few tenths of a seconds [1]. The damping time decreases as the neutron star mass increases. The variation of the curves shows the nature of the softer and stiffest EOSs, which can be understood from Table I. For example, the soft EOS, such as G3, has the shortest damping time, 0.230 s, and the highest *f*-mode frequency, 1.760 kHz of 1.4 M_{\odot} . The nature of a short damping time would be to enable sizeable emission of gravitational radiation [114,115].

Figure 11 shows the imaginary part of the eigenfrequency (inverse damping time) of the p_1 -mode. We found the damping times of the p_1 -mode τ^{p_1} is significantly longer than that of the *f*-mode τ^f . The damping times are sensitive to the structure of neutron stars and are smallest for stars slightly lower than the maximum mass configurations. Results for 1.4 M_{\odot} stars can also be seen in the rightmost column of Table I.

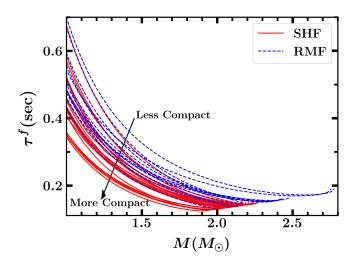


FIG. 10. Variation of the damping time for f-mode oscillations versus neutron star mass.

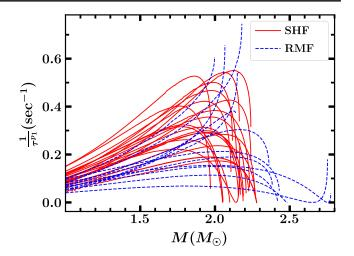


FIG. 11. Variation of the imaginary part ω of p_1 -mode oscillations (inverse damping time) versus neutron star mass.

A. Accuracy of the Cowling approximation

The frequencies calculated by the Cowling approximation and full GR show significant differences although their qualitative trends are similar. For the $\ell = 2$ modes considered, We calculate the relative error in the *f*-mode frequencies using

$$\frac{|f_{\rm Cow} - f_{\rm GR}|}{f_{\rm GR}} \tag{40}$$

Similar calculation has done in case of p_1 -mode as depicted in Fig. 12(b). The Cowling approximation has an error of around 15–30% for *f*-mode frequencies as shown in Fig. 12(a). The error exhibits a linear trend with increasing mass with a more rapid variation occurring as the maximum is reached. These features were also noted in [116,117].

The f-mode oscillations have fluid perturbations (W and V) that peak near the stellar surface, whereas the metric perturbations $(H_0, H_1 \text{ and } K)$ peak close to the stellar center; see top two panels in Fig. 13. The Cowling approximation neglects metric perturbations which introduce a smaller error in NSs with higher mass, as massive NSs have a stronger fluid perturbation peak at the stellar surface and couples weakly to the metric perturbation at the stellar center. Fluid perturbations of the p_1 -mode have a radial node within the NS; see the bottom two panels in Fig. 13. Also, the fluid perturbation is much weaker at the stellar center which results in a much higher peak at the stellar surface. As a result, the p_1 -mode oscillation frequency calculated by the Cowling approximation has an error of around 10%, less than the error in the f-mode frequency. However, unlike for the f-mode, fluid perturbations peak at the stellar surface the more massive NSs exhibiting a higher peak than stars of lesser mass. Therefore, the error in the Cowling approximation for

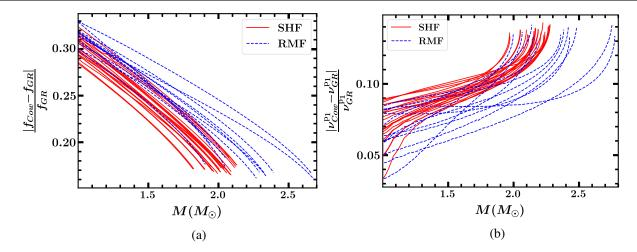


FIG. 12. Relative deviations of the (a) f- and (b) p_1 -mode frequencies obtained using the Cowling approximation with those for full GR.

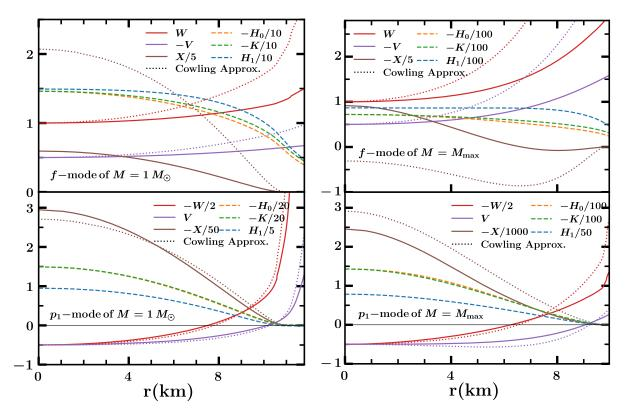


FIG. 13. Fluid and metric perturbation (real part) amplitude profiles of *f*-mode (top panels) and p_1 -mode (bottom panels) oscillations for a NS with 1 M_{\odot} (left panels) and M_{max} (right panels). *W* and *V* are dimensionless, H_0 , H_1 and *K* are in units of $\varepsilon_s = 152.26 \text{ MeV fm}^{-3}$, and *X* is in units of ε_s^2 . While the SLY4 EOS is used as an example in this figure, all EOSs have qualitatively similar behavior.

 p_1 -modes increases with increasing mass. Since the p-modes with more radial nodes generally have weak fluid perturbations in the stellar center, the accuracy of the Cowling approximation increases with the order of the mode [118]. Therefore, the error of the Cowling approximation in p-modes of any order is less than 15%, which

corresponds to p_1 -mode for stable NS with maximum mass.

Since the *f*-mode frequency can be estimated by the 1%-accurate universal relations between the *f*-mode frequency versus tidal deformability and versus momentum of inertia [3,20], the 30% error of the Cowling approximation

is unacceptable. Due to the lack of such a tight universal relation for *p*-modes, a 15% error from the Cowling approximation is regarded as tolerable for explorative purposes. For example, the Cowling approximation can greatly simplify the equations especially in nonlinear full GR simulations [119,120].

VII. SUMMARY AND CONCLUSIONS

We have used a representative set of EOSs from nonrelativistic and relativistic mean-field models to explore the possibility of strong correlations of f-mode, p_1 -mode frequencies and damping time with the properties of nuclear matter and neutron stars. Most of the EOSs are consistent with that for the chiral EFT model upto $2\rho_0$. Our chosen EOSs also satisfy experimental data on the bulk properties of finite nuclei and are also compatible with the various properties of NS observables such as maximum mass, radius, and tidal deformability. For our correlation systematics, the values of nuclear matter incompressibility K_0 , skewness parameter Q_0 for symmetric nuclear matter, and the slope of the symmetry energy coefficients L_0 as well as pressure for the β -equilibrated matter in the range of $\rho_0 - 2.5\rho_0$ are employed. We also present a critical analysis of the correlations of nuclear matter parameters, such as aspects of the density-dependent symmetry energy, with the tidal deformability The differences in the f- and p_1 -mode frequencies calculated using full GR and the Cowling approximation are also studied.

Our principal findings are as follow. The *f*-mode frequencies corresponding to NS masses in the range 1.2–1.8 M_{\odot} are strongly correlated with the radius and tidal deformability of a 1.4 M_{\odot} neutron star. The pressure at $2\rho_0$ for β -equilibrated matter is also strongly correlated with the *f*-mode frequencies. This correlation grows marginally with increase in the NS mass. The L_0 is found to be moderately correlated with *f*-mode frequencies whereas it decreases with increasing NS mass. The trends of the correlations for the *f*-mode frequencies obtained with the Cowling approximation and full GR are quite similar.

The frequency of the p_1 -mode for a NS with mass 1.4 M_{\odot} is strongly correlated with L_0 and pressure at ρ_0 .

However, the correlation significantly decreases with pressure at higher densities. This can be understood as being due to the *p*-mode oscillation peaking stronger at the stellar surface than the *f*-mode, see Fig. 13. The correlation of the p_1 -mode frequency with the canonical radius and tidal deformability are weaker than those for the *f*-mode frequency. These results imply that the *f*- and p_1 -mode frequencies are sensitive to the behavior of EOS at different densities.

The correlation of the damping time for f-mode exhibits the same behavior as those for the f-mode frequencies. However, the damping time for the p_1 -mode displays opposite trends. For instance, the damping time for the p_1 -mode is only weakly correlated with L_0 and pressure for β -equilibrated matter at saturation density ρ_0 .

Our examination of the accuracy and its mass dependence of the Cowling approximation reveals that the error in the *f*-mode frequency decreases from about 30% for a 1 M_{\odot} NS to about 15% for a NS with the highest mass, which is consistent with previous calculations [3,97]. Recently, calculation of the Newtonian Kelvin frequency has been shown to be a simpler and more accurate approximation than the Cowling approximation [3]. However, the Cowling approximation gives reasonable results for the *p*₁-mode with errors $\leq 15\%$. Unlike nonlinear simulation of the *f*-mode oscillation which requires full GR [119,120], numerical simulation of the *p*₁-mode could be simplified with the Cowling approximation, which is sufficiently accurate for most purposes.

Our work here has concentrated on NS matter in which the strongly interacting components are nucleons only. In work to follow, we will be considering the possible presence of quarks treated via the Gibbs construction and the case in which a nucleon-to-quark crossover transition occurs.

ACKNOWLEDGMENTS

T.Z. and M.P. are supported by the Department of Energy, Grant No. DE-FG02-93ER40756. B.K. and B.K.A. acknowledge partial support from the Department of Science and Technology, Government of India with Grant No. CRG/2021/000101.

- K. D. Kokkotas and B. G. Schmidt, Living Rev. Relativity 2, 2 (1999).
- [2] T. Zhao, C. Constantinou, P. Jaikumar, and M. Prakash, Phys. Rev. D 105, 103025 (2022).
- [3] T. Zhao and J. M. Lattimer, arXiv:2204.03037.
- [4] V. Ferrari, G. Miniutti, and J. A. Pons, Mon. Not. R. Astron. Soc. 342, 629 (2003).
- [5] S. Shibagaki, T. Kuroda, K. Kotake, and T. Takiwaki, Mon. Not. R. Astron. Soc. 493, L138 (2020).
- [6] D. Radice, V. Morozova, A. Burrows, D. Vartanyan, and H. Nagakura, Astrophys. Lett. 876, L9 (2019).
- [7] W. Li, R. Chornock, J. Leaman, A. V. Filippenko, D. Poznanski, X. Wang, M. Ganeshalingam, and F. Mannucci, Mon. Not. R. Astron. Soc. 412, 1473 (2011).

- [8] N. Stergioulas, A. Bauswein, K. Zagkouris, and H.-T. Janka, Mon. Not. R. Astron. Soc. 418, 427 (2011).
- [9] G. Lioutas, A. Bauswein, and N. Stergioulas, Phys. Rev. D 104, 043011 (2021).
- [10] H. H.-Y. Ng, P. C.-K. Cheong, L.-M. Lin, and T. G. F. Li, Astrophys. J. 915, 108 (2021).
- [11] D. Reitze, R.X. Adhikari, S. Ballmer, B. Barish, L. Barsotti, G. Billingsley, D. A. Brown, Y. Chen, D. Coyne, R. Eisenstein *et al.*, Bull. Am. Astron. Soc. **51**, 035 (2019).
- [12] M. Punturo, M. Abernathy, F. Acernese, B. Allen, N. Andersson, K. Arun, F. Barone, B. Barr, M. Barsuglia, M. Beker *et al.*, Classical Quantum Gravity **27**, 194002 (2010).
- [13] R. Abbott, T. Abbott, S. Abraham, F. Acernese, K. Ackley, A. Adams, C. Adams, R. Adhikari, V. Adya, C. Affeldt *et al.*, Astrophys. J. Lett. **913**, L7 (2021).
- [14] T. Hinderer, A. Taracchini, F. Foucart, A. Buonanno, J. Steinhoff, M. Duez, L. E. Kidder, H. P. Pfeiffer, M. A. Scheel, B. Szilagyi *et al.*, Phys. Rev. Lett. **116**, 181101 (2016).
- [15] J. Steinhoff, T. Hinderer, A. Buonanno, and A. Taracchini, Phys. Rev. D 94, 104028 (2016).
- [16] P. Schmidt and T. Hinderer, Phys. Rev. D 100, 021501 (2019).
- [17] C. H. Wynn and L. Dong, Mon. Not. R. Astron. Soc. 308, 153 (1999).
- [18] J. Steinhoff, T. Hinderer, T. Dietrich, and F. Foucart, Phys. Rev. Research 3, 033129 (2021).
- [19] N. Andersson and K. D. Kokkotas, Mon. Not. R. Astron. Soc. 299, 1059 (1998).
- [20] H. Lau, P. Leung, and L. Lin, Astrophys. J. 714, 1234 (2010).
- [21] T. Chan, Y.-H. Sham, P. Leung, and L.-M. Lin, Phys. Rev. D 90, 124023 (2014).
- [22] H. Sotani and B. Kumar, Phys. Rev. D 104, 123002 (2021).
- [23] L. Lindblom and S. L. Detweiler, Astrophys. J. Suppl. Ser. 53, 73 (1983).
- [24] S. Detweiler and L. Lindblom, Astrophys. J. 292, 12 (1985).
- [25] Y. Kojima, Astrophys. J. 414, 247 (1993).
- [26] C. J. Krüger and K. D. Kokkotas, Phys. Rev. D 102, 064026 (2020).
- [27] P. McDermott, H. M. Van Horn, and J. Scholl, Astrophys. J. 268, 837 (1983).
- [28] I. F. Ranea-Sandoval, O. M. Guilera, M. Mariani, and M. G. Orsaria, J. Cosmol. Astropart. Phys. 12 (2018) 031.
- [29] H. Sotani, N. Yasutake, T. Maruyama, and T. Tatsumi, Phys. Rev. D 83, 024014 (2011).
- [30] C. V. Flores and G. Lugones, Classical Quantum Gravity 31, 155002 (2014).
- [31] S. Yoshida and Y. Kojima, Mon. Not. R. Astron. Soc. 289, 117 (1997).
- [32] H. Sotani, K. Tominaga, and K.-i. Maeda, Phys. Rev. D 65, 024010 (2001).
- [33] C. Chirenti, G. H. de Souza, and W. Kastaun, Phys. Rev. D 91, 044034 (2015).
- [34] C. Drischler, S. Han, J. M. Lattimer, M. Prakash, S. Reddy, and T. Zhao, Phys. Rev. C 103, 045808 (2021).

- [35] K. S. Thorne and A. Campolattaro, Astrophys. J. 149, 591 (1967).
- [36] L. Lindblom and S. L. Detweiler, Astrophys. J. Suppl. Ser. 53, 73 (1983).
- [37] S. Detweiler and L. Lindblom, Astrophys. J. **292**, 12 (1985).
- [38] W. Wei, M. Salinas, T. Klähn, P. Jaikumar, and M. Barry, Astrophys. J. 904, 187 (2020).
- [39] P. Jaikumar, A. Semposki, M. Prakash, and C. Constantinou, Phys. Rev. D 103, 123009 (2021).
- [40] A. Reisenegger and P. Goldreich, Astrophys. J. 395, 240 (1992).
- [41] H.-J. Kuan, C. J. Krüger, A. G. Suvorov, and K. D. Kokkotas, Mon. Not. R. Astron. Soc. 513, 4045 (2022).
- [42] E. D. Fackerell, Astrophys. J. **166**, 197 (1971).
- [43] P. N. Brown, G. D. Byrne, and A. C. Hindmarsh, SIAM J. Sci. Stat. Comput. 10, 1038 (1989).
- [44] G. Miniutti, J. Pons, E. Berti, L. Gualtieri, and V. Ferrari, Mon. Not. R. Astron. Soc. 338, 389 (2003).
- [45] L. S. Finn, Mon. Not. R. Astron. Soc. 227, 265 (1987).
- [46] T. G. Cowling, Mon. Not. R. Astron. Soc. 101, 367 (1941).
- [47] P.N. McDermott, H.M. van Horn, and J.F. Scholl, Astrophys. J. 268, 837 (1983).
- [48] S. K. Dhiman, R. Kumar, and B. K. Agrawal, Phys. Rev. C 76, 045801 (2007).
- [49] W.-C. Chen and J. Piekarewicz, Phys. Rev. C 90, 044305 (2014).
- [50] N. K. Glendenning and S. A. Moszkowski, Phys. Rev. Lett. 67, 2414 (1991).
- [51] G. A. Lalazissis, J. König, and P. Ring, Phys. Rev. C 55, 540 (1997).
- [52] J. Carriere, C. J. Horowitz, and J. Piekarewicz, Astrophys. J. 593, 463 (2003).
- [53] B. Kumar, S. K. Patra, and B. K. Agrawal, Phys. Rev. C 97, 045806 (2018).
- [54] V. Parmar, H. C. Das, A. Kumar, M. K. Sharma, and S. K. Patra, Phys. Rev. D 105, 043017 (2022).
- [55] B. Kumar, S. K. Singh, B. K. Agrawal, and S. K. Patra, Nucl. Phys. A966, 197 (2017).
- [56] Y. Sugahara and H. Toki, Nucl. Phys. A579, 557 (1994).
- [57] W.-C. Chen and J. Piekarewicz, Phys. Rev. C 90, 044305 (2014).
- [58] S. Typel, G. Röpke, T. Klähn, D. Blaschke, and H. H. Wolter, Phys. Rev. C 81, 015803 (2010).
- [59] T. Gaitanos, M. D. Toro, S. Typel, V. Baran, C. Fuchs, V. Greco, and H. Wolter, Nucl. Phys. A732, 24 (2004).
- [60] G. A. Lalazissis, T. Nikšić, D. Vretenar, and P. Ring, Phys. Rev. C 71, 024312 (2005).
- [61] H. Köhler, Nucl. Phys. A258, 301 (1976).
- [62] P.-G. Reinhard and H. Flocard, Nucl. Phys. A584, 467 (1995).
- [63] W. Nazarewicz, J. Dobaczewski, T. R. Werner, J. A. Maruhn, P.-G. Reinhard, K. Rutz, C. R. Chinn, A. S. Umar, and M. R. Strayer, Phys. Rev. C 53, 740 (1996).
- [64] E. Chabanat, Ph.D. thesis, University Claude Bernard Lyon-1, Lyon, France, 1995.
- [65] E. Chabanat, P. Bonche, P. Haensel, J. Meyer, and R. Schaeffer, Nucl. Phys. A627, 710 (1997).
- [66] E. Chabanat, P. Bonche, P. Haensel, J. Meyer, and R. Schaeffer, Nucl. Phys. A635, 231 (1998).

- [67] L. Bennour, P.-H. Heenen, P. Bonche, J. Dobaczewski, and H. Flocard, Phys. Rev. C 40, 2834 (1989).
- [68] P.-G. Reinhard, Nucl. Phys. A649, 305 (1999).
- [69] B. K. Agrawal, S. Shlomo, and V. K. Au, Phys. Rev. C 72, 014310 (2005).
- [70] B. K. Agrawal, S. Shlomo, and A. I. Sanzhur, Phys. Rev. C 67, 034314 (2003).
- [71] J. Friedrich and P.-G. Reinhard, Phys. Rev. C 33, 335 (1986).
- [72] S. Goriely, N. Chamel, and J. M. Pearson, Phys. Rev. C 82, 035804 (2010).
- [73] S. Goriely, N. Chamel, and J. M. Pearson, Phys. Rev. C 88, 024308 (2013).
- [74] G. Baym, C. Pethick, and P. Sutherland, Astrophys. J. 170, 299 (1971).
- [75] F. Gulminelli and A. R. Raduta, Phys. Rev. C 92, 055803 (2015).
- [76] M. Fortin, C. Providência, Ad. R. Raduta, F. Gulminelli, J. L. Zdunik, P. Haensel, and M. Bejger, Phys. Rev. C 94, 035804 (2016).
- [77] T. Malik, N. Alam, M. Fortin, C. Providência, B. K. Agrawal, T. K. Jha, B. Kumar, and S. K. Patra, Phys. Rev. C 98, 035804 (2018).
- [78] J. Antoniadis et al., Science 340, 1233232 (2013).
- [79] R. C. Tolman, Phys. Rev. 55, 364 (1939).
- [80] J. R. Oppenheimer and G. M. Volkoff, Phys. Rev. 55, 374 (1939).
- [81] M.C. Miller et al., Astrophys. J. 887, L24 (2019).
- [82] T. E. Riley, A. L. Watts, S. Bogdanov, P. S. Ray, R. M. Ludlam, S. Guillot, Z. Arzoumanian, C. L. Baker, A. V. Bilous, D. Chakrabarty, K. C. Gendreau, A. K. Harding, W. C. G. Ho, J. M. Lattimer, S. M. Morsink, and T. E. Strohmayer, Astrophys. J. 887, L21 (2019).
- [83] E. Fonseca et al., Astrophys. J. Lett. 915, L12 (2021).
- [84] M.C. Miller et al., Astrophys. J. Lett. 918, L28 (2021).
- [85] H. T. Cromartie, E. Fonseca, S. M. Ransom, P. B. Demorest, Z. Arzoumanian, H. Blumer, P. R. Brook, M. E. DeCesar, T. Dolch, J. A. Ellis *et al.*, Nat. Astron. 4, 72 (2020).
- [86] T. E. Riley et al., Astrophys. J. Lett. 918, L27 (2021).
- [87] T. Hinderer, Astrophys. J. 697, 964 (2009).
- [88] T. Hinderer, B. D. Lackey, R. N. Lang, and J. S. Read, Phys. Rev. D 81, 123016 (2010).
- [89] T. Zhao and J. M. Lattimer, Phys. Rev. D 98, 063020 (2018).
- [90] B. Abbott *et al.* (LIGO Scientific, Virgo Collaborations), Astrophys. J. Lett. **892**, L3 (2020).
- [91] N. Andersson and K. D. Kokkotas, Mon. Not. R. Astron. Soc. 299, 1059 (1998).
- [92] C. Chirenti, P. R. Silveira, and O. D. Aguiar, Int. J. Mod. Phys. 18, 48 (2012).
- [93] H. Sotani, N. Yasutake, T. Maruyama, and T. Tatsumi, Phys. Rev. D 83, 024014 (2011).

- [94] J. Benesty, J. Chen, Y. Huang, and I. Cohen, Pearson correlation coefficient, in *Noise Reduction in Speech Processing* (Springer Berlin Heidelberg, Berlin, Heidelberg, 2009), pp. 1–4.
- [95] S. Brandt, Statistical and Computational Methods in Data Analysis 3rd English ed. (Springer, New York, 1997).
- [96] T. Malik, B. K. Agrawal, C. m. c. Providência, and J. N. De, Phys. Rev. C 102, 052801 (2020).
- [97] B. K. Pradhan, D. Chatterjee, M. Lanoye, and P. Jaikumar, Phys. Rev. C 106, 015805 (2022).
- [98] B. P. Abbott *et al.* (The LIGO Scientific and the Virgo Collaborations), Phys. Rev. Lett. **121**, 161101 (2018).
- [99] Z. Carson, A. W. Steiner, and K. Yagi, Phys. Rev. D 99, 043010 (2019).
- [100] C. Y. Tsang, M. B. Tsang, P. Danielewicz, W. G. Lynch, and F. J. Fattoyev, Phys. Rev. C 102, 045808 (2020).
- [101] B. T. Reed, F. J. Fattoyev, C. J. Horowitz, and J. Piekarewicz, Phys. Rev. Lett. **126**, 172503 (2021).
- [102] R. Essick, I. Tews, P. Landry, and A. Schwenk, Phys. Rev. Lett. 127, 192701 (2021).
- [103] B. Biswas, Astrophys. J. 921, 63 (2021).
- [104] J. Margueron, R. Hoffmann Casali, and F. Gulminelli, Phys. Rev. C 97, 025805 (2018).
- [105] T. Malik, N. Alam, M. Fortin, C. Providência, B. K. Agrawal, T. K. Jha, B. Kumar, and S. K. Patra, Phys. Rev. C 98, 035804 (2018).
- [106] S. De, D. Finstad, J. M. Lattimer, D. A. Brown, E. Berger, and C. M. Biwer, Phys. Rev. Lett. **121**, 091102 (2018).
- [107] B. Agrawal and T. Malik, *Nuclear Structure Physics* (CRC Press, Boca Raton, Florida, 2021).
- [108] E. Khan, J. Margueron, and I. Vidaña, Phys. Rev. Lett. 109, 092501 (2012).
- [109] E. Khan and J. Margueron, Phys. Rev. C 88, 034319 (2013).
- [110] I. Tews, J. M. Lattimer, A. Ohnishi, and E. E. Kolomeitsev, Astrophys. J. 848, 105 (2017).
- [111] C. Mondal, B. K. Agrawal, J. N. De, S. K. Samaddar, M. Centelles, and X. Viñas, Phys. Rev. C 96, 021302 (2017).
- [112] B.-A. Li and M. Magno, Phys. Rev. C 102, 045807 (2020).
- [113] J. W. Holt and Y. Lim, Phys. Lett. B 784, 77 (2018).
- [114] L. Lindblom and S. L. Detweiler, Astrophys. J. Suppl. Ser. 53, 73 (1983).
- [115] G. F. Burgio, V. Ferrari, L. Gualtieri, and H.-J. Schulze, Phys. Rev. D 84, 044017 (2011).
- [116] C. Chirenti, G. H. de Souza, and W. Kastaun, Phys. Rev. D 91, 044034 (2015).
- [117] S. Yoshida and Y. Eriguchi, Astrophys. J. 490, 779 (1997).
- [118] L. Lindblom and R. J. Splinter, Astrophys. J. 348, 198 (1990).
- [119] S. G. Rosofsky, R. Gold, C. Chirenti, E. Huerta, and M. C. Miller, Phys. Rev. D 99, 084024 (2019).
- [120] S. Shashank, F. H. Nouri, and A. Gupta, arXiv:2108.04643.